

# Technical Data Sheet Silicon Planar PIN Photodiode

#### Features

- Daylight filter
- High sensitivity
- Low capacitance
- Short switching time
- Wide temperature range
- Small package
- Pb free
- The product itself will remain within RoHS compliant version.

### Descriptions

• The PD70-01C/TR7 is high sensitivity, fast switching times, low capacitance, compact size,

and lack of measurable degradation make it suitable for diverse applications, such as TV and appliance remote control, IR sound transmission, video recorders, and measurement and control.

#### Applications

- High speed photo detector
- Copier
- Elevator

#### **Device Selection Guide**

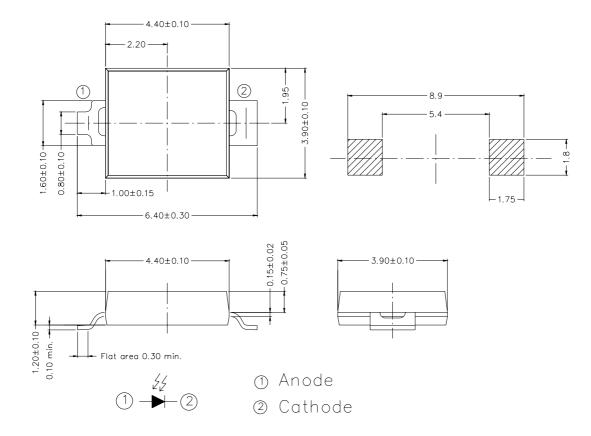
LED Part No.	Chip	Lens Color	
	Material		
PD	Silicon	Water clear	

http://www.everlight.com Prepared date : 07-20-2005





### **Package Dimensions**



### **Notes:** 1.All dimensions are in millimeters

2.Tolerances unless dimensions  $\pm 0.1$ mm

Absolute Maximum Ratings (Ta=25°C)

Parameter	Symbol	Rating	Units	
Reverse Voltage	V <sub>R</sub>	32	V	
Operating Temperature	T <sub>opr</sub>	-25 ~ +85	°C	
Storage Temperature	T <sub>stg</sub>	-40 ~ +85	°C	
Soldering Temperature	T <sub>sol</sub>	260	°C	
Power Dissipation at(or below)	Pc	150	mW	
25°C Free Air Temperature				

**Notes:** \*1:Soldering time  $\leq$  5 seconds.

http://www.everlight.com Prepared date : 07-20-2005 Rev 2 Page: 2 of 10 Prepared by : JAINE TSAI



### **Electro-Optical Characteristics (Ta=25°C)**

Parameter	Symbol	Condition	Min	Тур	Max	Unit
Rang Of Spectral Bandwidth	λ 0.5		400		1100	nm
Wavelength Of Peak Sensitivity	λ Ρ			940		nm
Open-Circuit Voltage	V <sub>OC</sub>	$Ee=5mW/cm^{2}$ $\lambda p=940nm$		0.35		V
Short- Circuit Current	I <sub>SC</sub>	$Ee=1mW/cm^{2}$ $\lambda p=940nm$		35		$\mu A$
Reverse Light Current	IL	$Ee=1mW/cm^{2}$ $\lambda p=870nm$ $V_{R}=5V$	17	25		μA
Reverse Dark Current	I <sub>D</sub>	Ee=0mW/cm <sup>2</sup> V <sub>R</sub> =10V		5	30	nA
Reverse Breakdown Voltage	B <sub>VR</sub>	$Ee=0mW/cm^{2}$ $I_{R}=100 \ \mu A$	32	170		v
Total Capacitance	Ct	$Ee=0mW/cm^{2}$ $V_{R}=3V$ $f=1MHz$		25		pF
Rise/Fall Time	t <sub>r</sub> /t <sub>f</sub>	$V_{R}=10V$ $R_{L}=1K\Omega$		50/50		nS

http://www.everlight.com Prepared date : 07-20-2005



### **Typical Electro-Optical Characteristics Curves**

Fig.1 Power Dissipation vs.

Fig.2 Spectral Sensitivity

Ambient Temperature

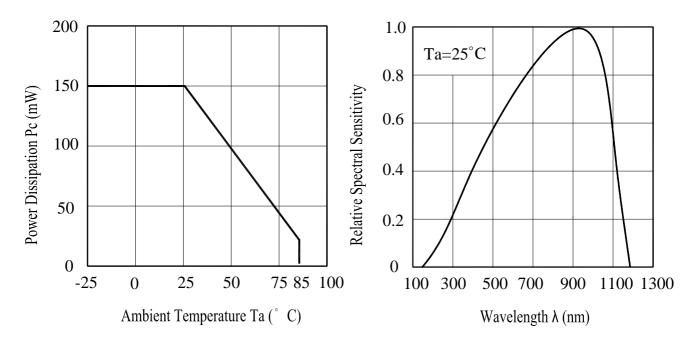


Fig.3 Dark Current vs.

Ambient Temperature

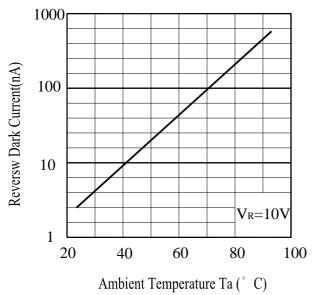
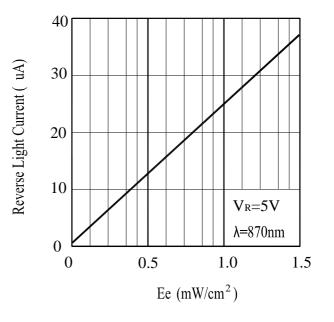


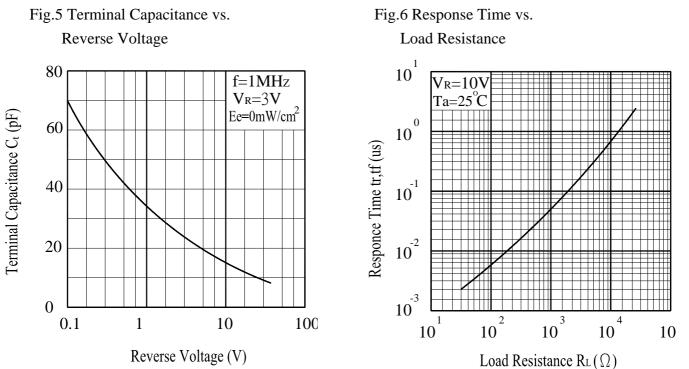
Fig. 4 Reverse Light Current vs. Ee



Everlight Electronics Co., Ltd. Device No : DTD-700-134 http://www.everlight.com Prepared date : 07-20-2005 Rev 2 Page: 4 of 10 Prepared by : JAINE TSAI



### **Typical Electro-Optical Characteristics Curves**



Everlight Electronics Co., Ltd. Device No : DTD-700-134 http://www.everlight.com Prepared date : 07-20-2005 Rev 2 Page: 5 of 10 Prepared by : JAINE TSAI

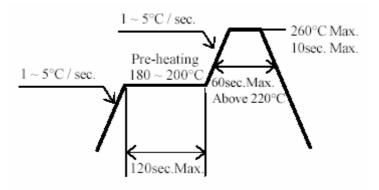


### **Precautions For Use**

1. Over-current-proof

Customer must apply resistors for protection, otherwise slight voltage shift will cause big current change ( Burn out will happen ).

- 2. Storage
  - 2.1 Do not open moisture proof bag before the products are ready to use.
- 2.2 Before opening the package, the LEDs should be kept at  $30^{\circ}$ C or less and 90%RH or less.
- 2.3 The LEDs should be used within a year.
- 2.4 After opening the package, the LEDs should be kept at  $30^{\circ}$ C or less and 70%RH or less.
- 2.5 The LEDs should be used within 168 hours (7 days) after opening the package.
- 2.6 If the moisture absorbent material (silica gel) has faded away or the LEDs have exceeded the storage time, baking treatment should be performed using the following conditions.
  Baking treatment : 60±5°C for 24 hours.
- 3. Soldering Condition
- 3.1 Pb-free solder temperature profile



- 3.2 Reflow soldering should not be done more than two times.
- 3.3 When soldering, do not put stress on the LEDs during heating.
- 3.4 After soldering, do not warp the circuit board.

Everlight Electronics Co., Ltd. Device No : DTD-700-134 http://www.everlight.com Prepared date : 07-20-2005 Rev 2Page: 6 of 10Prepared by : JAINE TSAI

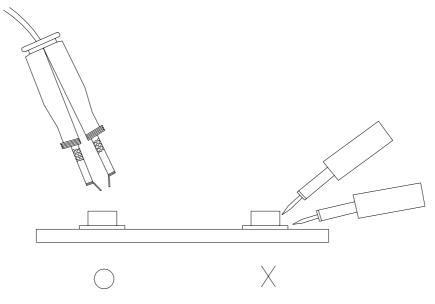


#### 4.Soldering Iron

Each terminal is to go to the tip of soldering iron temperature less than  $280^{\circ}$ C for 3 seconds within once in less than the soldering iron capacity 25W. Leave two seconds and more intervals, and do soldering of each terminal. Be careful because the damage of the product is often started at the time of the hand solder.

#### 5.Repairing

Repair should not be done after the LEDs have been soldered. When repairing is unavoidable, a double-head soldering iron should be used (as below figure). It should be confirmed beforehand whether the characteristics of the LEDs will or will not be damaged by repairing.



http://www.everlight.com Prepared date : 07-20-2005

Rev 2Page: 7 of 10Prepared by : JAINE TSAI



#### **Reliability Test Item And Condition**

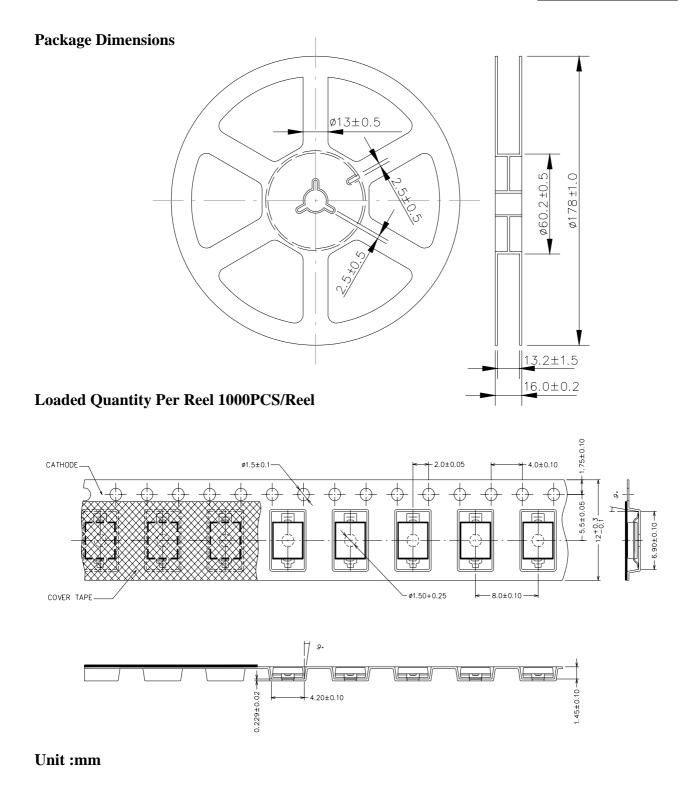
The reliability of products shall be satisfied with items listed below. Confidence level : 90%

LTPD: 10%

NO.	Item	Test Conditions	Test Hours/	Sample	Failure	Ac/Re
			Cycles	Sizes	Judgement	
					Criteria	
1	REFLOW	TEMP. ∶ 260°C±5°C	6Mins	22pcs		0/1
		5secs				
2	Temperature Cycle	H : 100°C 15mins	50Cycles	22pcs	$I_L \leq L \times 0.8$	0/1
		5mins				
		L : -40°C 15mins			L: Lower	
3	Thermal Shock	H :+100°C $\blacktriangle$ 5mins	50Cycles	22pcs	Specification	0/1
		↓ 10secs			Limit	
		$L:-10^{\circ}C$ 5mins				
4	High Temperature	<b>TEMP.</b> ∶ +100°C	1000hrs	22pcs		0/1
	Storage					
5	Low Temperature	<b>TEMP</b> . ∶ -40°C	1000hrs	22pcs		0/1
	Storage					
6	DC Operating Life	V <sub>R</sub> =5V	1000hrs	22pcs		0/1
7	High Temperature/	85°C / 85% R.H	1000hrs	22pcs		0/1
	High Humidity					

http://www.everlight.com Prepared date : 07-20-2005





Everlight Electronics Co., Ltd. Device No : DTD-700-134 http://www.everlight.com Prepared date : 07-20-2005 Rev 2 Page: 9 of 10 Prepared by : JAINE TSAI



### **Packing Quantity Specification**

 $1.1000 Pcs/1 Volume \ , \ 1 Volume/1 Bag$ 

2.10Boxes/1Carton

### Label Form Specification



CPN: Customer's Production Number P/N : Production Number QTY: Packing Quantity CAT: Ranks HUE: Peak Wavelength REF: Reference LOT No: Lot Number MADE IN TAIWAN: Production Place

### Notes

- 1. Above specification may be changed without notice. EVERLIGHT will reserve authority on material change for above specification.
- 2. When using this product, please observe the absolute maximum ratings and the instructions for using outlined in these specification sheets. EVERLIGHT assumes no responsibility for any damage resulting from use of the product which does not comply with the absolute maximum ratings and the instructions included in these specification sheets.
- 3. These specification sheets include materials protected under copyright of EVERLIGHT corporation. Please don't reproduce or cause anyone to reproduce them without EVERLIGHT's consent.

EVERLIGHT ELECTRONICS CO., LTD.	Tel: 886-2-2267-2000, 2267-9936	
Office: No 25, Lane 76, Sec 3, Chung Yang Rd,	Fax: 886-2267-6244, 2267-6189, 2267-6306	
Tucheng, Taipei 236, Taiwan, R.O.C	http://www.everlight.com	

Everlight Electronics Co., Ltd. Device No: DTD-700-134 http://www.everlight.com Prepared date : 07-20-2005 Rev 2 Page: 10 of 10 Prepared by : JAINE TSAI